

# Understanding the National Occupational Classification

National Workshop on ISET Program Data and Performance October 9<sup>th</sup>, 2019

## Overview of the presentation

- Background
- Structure of the classification
- Description of the NOC profiles
- Questions and answers

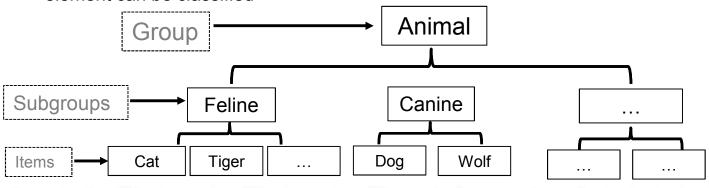
#### **National Occupational Classification 101**

#### What is a classification?

A classification is a systematic grouping of values that a variable can take, often providing a hierarchical structure for aggregating data, so as to facilitate analysis and interpretation.

#### In other words...

A classification is a set of groups and sub-groups under which items associated to a common element can be classified



## **Background**

#### What is the National Occupational Classification?

The NOC is a standardized framework used to describe and classify all occupations in Canada

It is used to design programs, collect data, analyse the labour market and extract career information.

It supports various resources about the labour market published by the Government of Canada.

### How often is the NOC updated?

Since the early 90s the NOC has undergone two major revisions.

Content changes in the NOC have been updated annually since 2017.

The NOC ensures that the statistics are collected and assembled in a standard way that will be meaningful to users.

## Structure

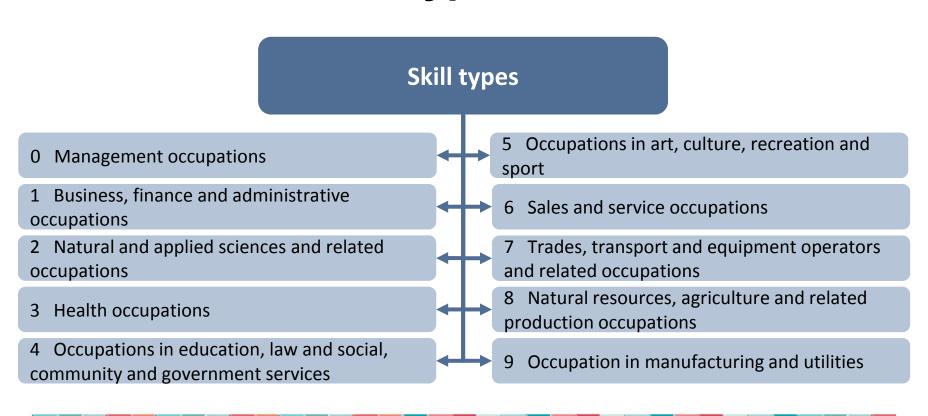
#### What are the guiding principles of the NOC?

- The basic principle of classification of the NOC is the kind of work performed.
  - An occupation is defined as a collection of jobs, sufficiently similar in work performed.
  - A job, in turn, encompasses all the tasks carried out by a particular worker to complete their duties.

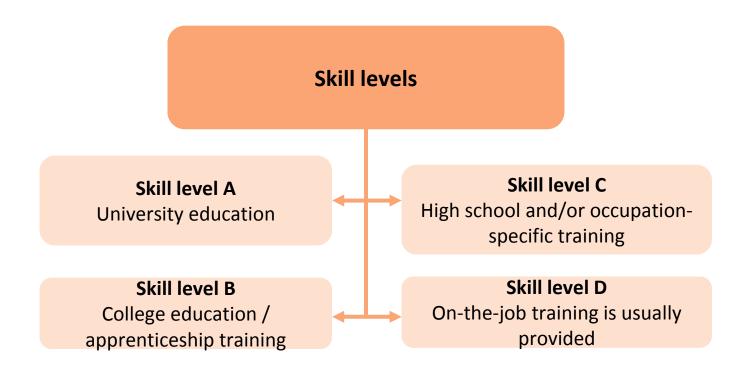
#### How are occupations classified in the NOC?

- The two major attributes of jobs used as classification criteria in developing the NOC are Skill type and Skill level.
  - Skill type is defined as the type of work performed based on, notably, the field of study required for entry into an occupation and the industry of employment.
  - Skill level is mainly defined by the amount and type of education and training required to enter and perform the duties of an occupation. It also takes into consideration the experience required and the complexity of responsibilities involved in the work.

#### What are the Skill types in the NOC?



#### What are the Skill levels in the NOC?



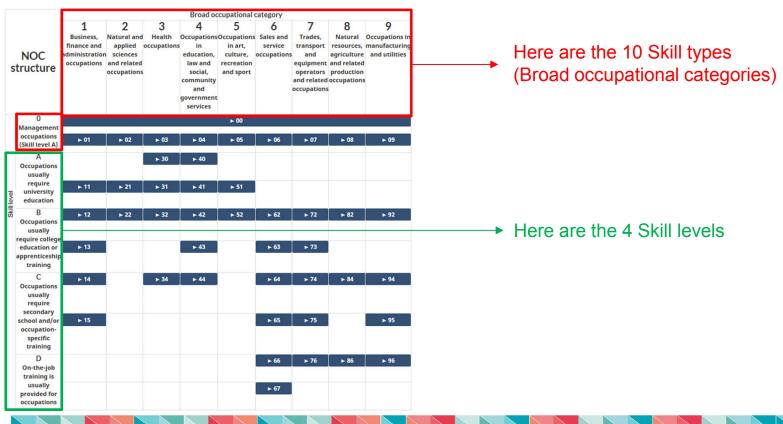
#### How are the occupations coded in the NOC?

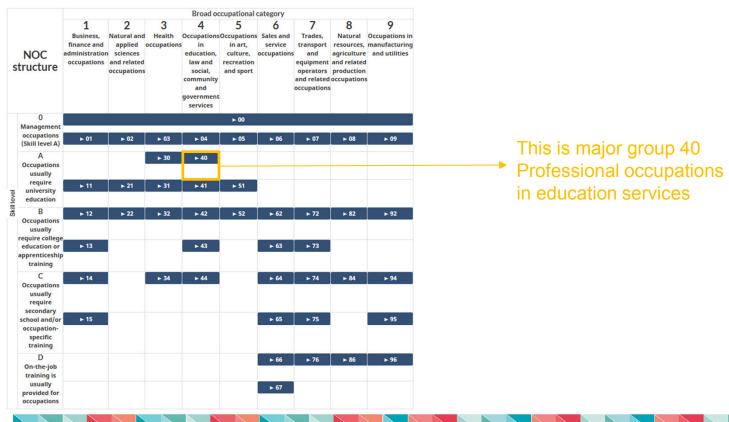
- The NOC codification is a 4-digit system that reads as follows:
  - the first digit represents the Skill type;
  - the second digit is associated with the Skill <u>level;</u>
  - the first two digits represent the <u>major group</u>;
  - the first three digits represent the minor group; and
  - o the four-digit code is the <u>unit group</u>.

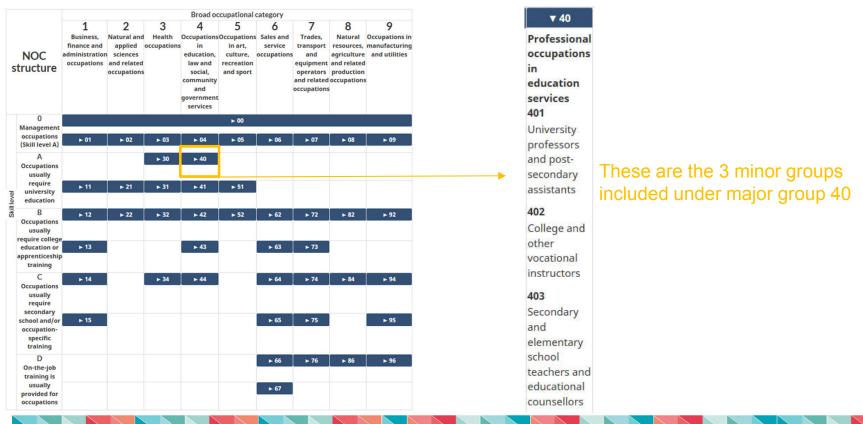
#### An example of 4-digit NOC code

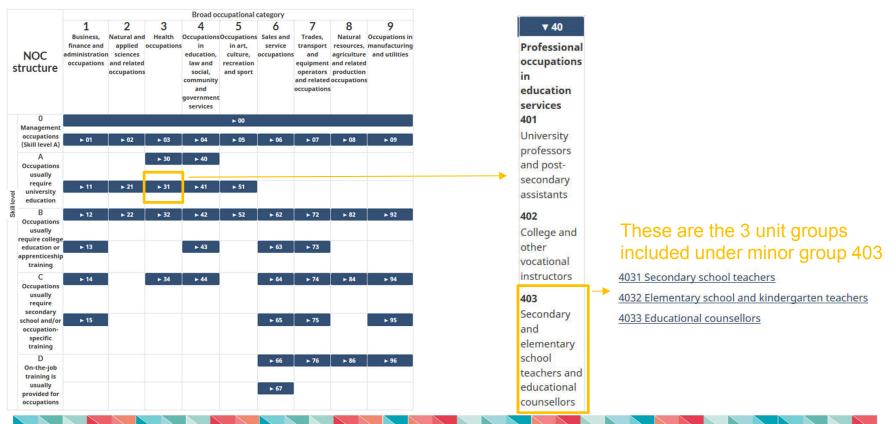
- For instance, for the NOC code 4031 Secondary school teachers:
  - The first digit "4" is associated with the Skill type "education, law and social, community and government services";
  - the second digit "0" is associated with Skill level A (occupation usually requiring university education);
  - the first two digits "40" represent the major group: "Professional occupations in education services";
  - the first three digits "403" represent the minor group: "Secondary and elementary school teachers and educational counsellors" and;
  - □ the four digits "4031" represent the unit group: "Secondary school teachers".

		Broad occupational category									
5	NOC tructure	1 Business, finance and administration occupations		occupations	4 Occupations in education, law and social, community and government services	in art, culture, recreation and sport	6 Sales and service occupations	equipment operators	resources, agriculture and related production occupations		
	0 Management occupations (Skill level A)	<b>≻</b> 00									
		<b>▶</b> 01	<b>▶</b> 02	<b>▶</b> 03	<b>▶</b> 04	<b>▶</b> 05	▶ 06	<b>▶</b> 07	▶ 08	<b>▶</b> 09	
rel	A Occupations usually require university	<b>► 11</b>	<b>► 21</b>	► 30 ► 31	► 40 ► 41	<b>⊳</b> 51					
Skill level	education	<b>▶ 12</b>	▶ 22	▶ 32	<b>▶ 42</b>	▶ 52	▶ 62	<b>▶ 72</b>	▶ 82	▶ 92	
	Occupations usually require college education or apprenticeship training	▶ 13			▶ 43		<b>≻</b> 63	<b>⊳</b> 73			
	C Occupations usually require secondary	<b>► 14</b>		▶ 34	<b>► 44</b>		▶ 64	<b>► 74</b>	▶ 84	▶ 94	
	school and/or occupation- specific training	► 15					▶ 65	<b>▶</b> 75		<b>⊳</b> 95	
	D On-the-job training is usually provided for occupations						► 66 ► 67	<b>⊳</b> 76	▶ 86	▶ 96	









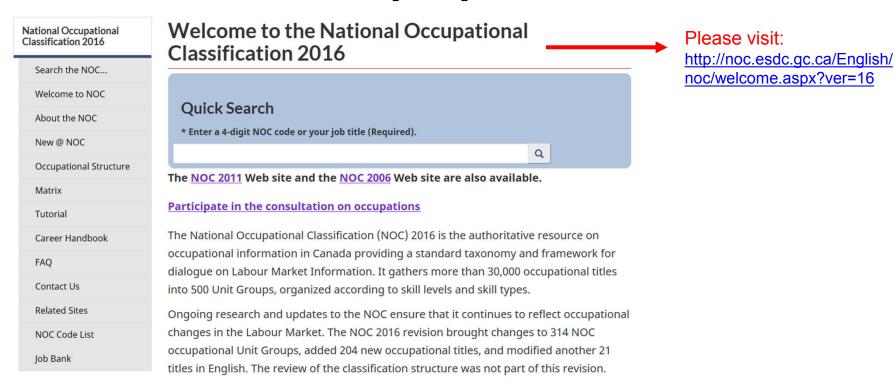
# Description of the NOC profiles

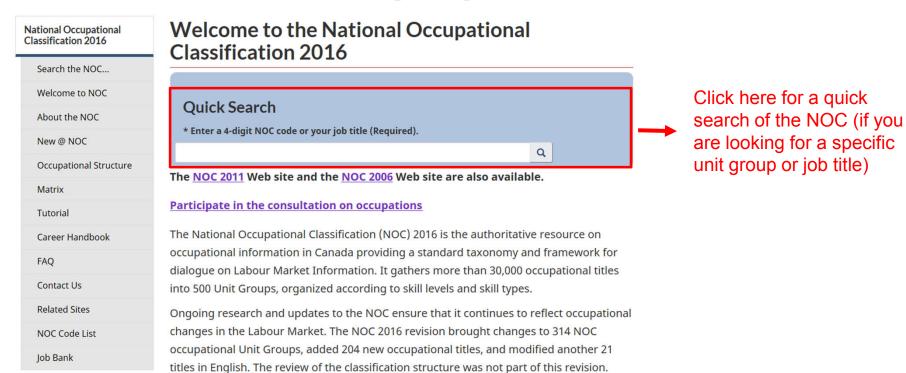
### What is included in a NOC profile?

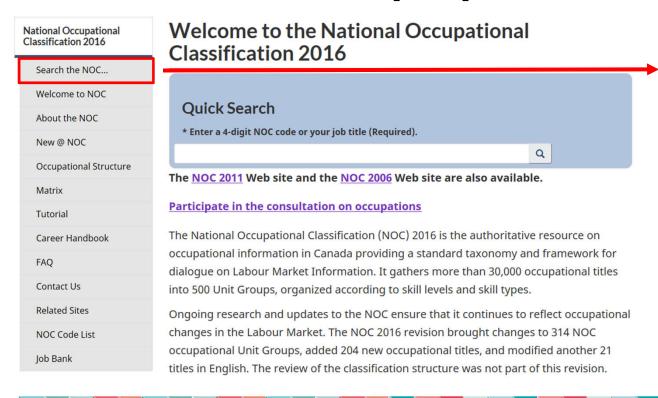
#### A unit group has a unique 4-digit code and consists of:

- **LEAD STATEMENT** provides a general description of the content and main activities.
- **EXAMPLE TITLES** presents a list of job titles commonly used in the labour market.
- MAIN DUTIES lists some of the tasks or duties performed in the jobs associated to the unit group.
- **EMPLOYMENT REQUIREMENTS** describes the type/level of formal education; specific training; experience; etc. required to perform the duties in occupations in this group.
- · CLASSIFIED ELSEWHERE identifies related unit groups and similar occupations classified elsewhere.
- ADDITIONAL INFORMATION provides information on the progression to other occupations; mobility patterns; trends; etc.

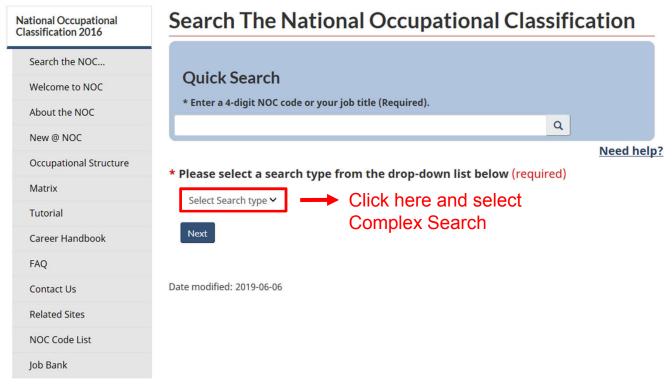
- When looking for a NOC code for a given occupation, keep in mind:
  - the job title;
  - the main duties;
  - the education and work experience required; and
  - the type of establishment.
- It is possible to browse the classification via <u>quick search</u> or complex <u>search</u>.







Or click Search the NOC for a more complex research (specific word to identify main duties, employment requirements, etc.)



#### Tips for finding the proper NOC code (1/2)

- The more information about the occupation available, the better.
- Apprentices are coded in the same group as qualified workers.
- Residents and articling students are coded in their respective professional groups.
- Supervisors of professionals are usually classified within the occupational group they supervise, in Skill Level A.
- Supervisors of other occupations are usually classified in specific unit groups at Skill Level B within the same Skill Type as those supervised.
- Self-employed construction contractors and supervisors are usually classified as Skill Level B.
- Management occupations start with 0, and for middle and other management occupations, the second digit (1 to 9) of the major group classification indicates the Skill Type, rather than Skill Level.

### Tips for finding the proper NOC code (2/2)

- In certain cases, you may consider the wage that a person is making to help you code their occupation. For example, a person may indicate that they work as a manager in a retail store.
   Comparing their salaries may indicate that the occupation is supervisory rather than managerial.
- There is no simple formula for determining whether an occupational title/description is equivalent to the title/description in the NOC. However, the more comprehensive the information obtained, the easier it will be to obtain the appropriate classification.
- Lists of Example titles are not exhaustive, nor are they intended to be. It is important to keep in mind that occupational titles that are defined by any given source, or a specific employer, do not always coincide with the NOC titles.

## **Questions and answers**

## **Key contacts**

Louis-David Côté – Senior Analyst louisdavid.cote@hrsdc-rhdcc.gc.ca 819-654-3600

Nicolas Tremblay-Côté - Manager nicolas.tremblaycote@hrsdc-rhdcc.gc.ca 819-654-3597

# Thank you!